

- COTTON
- COCUDAKL
- KAPAS

Kedia Stock & Commodities Research Pvt. Ltd.





#### **Cotton Complex**

Commodity	Expiry	Open	High	Low	Close	% Change
COTTONCANDY	30-Sep-24	56230.00	56650.00	56230.00	56500.00	0.05
COCUDAKL	20-Sep-24	2,977.00	3,003.00	2,975.00	2,992.00	0.00
COCUDAKL	20-Dec-24	0.00	0.00	0.00	2,840.00	0.00
		\	4			
KAPAS	30-Apr-25	1,572.00	1,576.00	1,569.00	1,573.50	0.35

#### **International Rates**

Commodity	Price	Open	High	Low	% Chg
US COTTON	67.23	67.45	67.55	67.17	-0.15
ZCE COTTON	13785.00	13845.00	13885.00	13640.00	-2.20
ZCE COTTON YARN	19365.00	19365.00	19365.00	19365.00	-1.58
USDINR	84.10	84.96	83.84	83.97	-0.26


Yesterday, Cottoncandy settled up by 0.05% at 56,500, driven by profit booking after initial support from supply concerns. The decline in cotton acreage in Punjab, Haryana, and Rajasthan has been significant, with these states reporting a total of 10.23 lakh hectares under cotton, down from 16 lakh hectares last year. Punjab saw a drastic reduction to 97,000 hectares, a far cry from the normal 7.58 lakh hectares in the 1980s and 1990s. Similarly, Rajasthan's cotton area dropped from 8.35 lakh hectares to 4.75 lakh hectares, and Haryana saw a reduction from 5.75 lakh hectares to 4.50 lakh hectares in 2024. Additionally, delays in shipments from the US and Brazil have triggered demand for Indian cotton from mills in neighboring countries. Firm trends in cottonseed prices have held up natural fiber prices, despite the start of the sowing season in southern states like Karnataka, Telangana, and Andhra Pradesh, which have begun receiving monsoon rains. Cotton acreage is expected to rise in Telangana, where some chilli farmers might switch to cotton due to weak spice crop prices. For the 2024/25 U.S. cotton projections, higher beginning and ending stocks are expected compared to last month, with unchanged production, domestic use, and exports. The season average upland farm price has decreased by 4 cents to 70 cents per pound. Global projections show increased beginning stocks, production, and consumption, with world trade unchanged. Consequently, world ending stocks are projected to be 480,000 bales higher than in May at 83.5 million. Technically, the market is under short covering, evidenced by a 0.59% drop in open interest to settle at 168 contracts while prices increased by 30 rupees. Cottoncandy is currently supported at 56,270, with further support at 56,040. Resistance is expected at 56,690, and a move above this level could see prices testing 56,880.

Disclaimer: http://bit.ly/2ziDavw

kediaadvisory.com











#### **Spot Rates**

Commodity	Location	Price	% Chg
29 mm Cotton	राजकोट	27,257.20	-0.11
29 mm Cotton	कादी	27,488.75	0.88

#### **Open Interest Snapshot**

Commodity	Expiry	% Change	% Oi Change	Oi Status
COTTONCANDY	30-Sep-24	0.05	-0.59	Short Covering

#### **Technical Chart**



## BUY COTTONCANDY SEP @ 56400 SL 56100 TGT 56800-57200. MCX

## **Trading Levels**

Commodity	Expiry	Close	R2	R1	PP	\$1	\$2
COTTONCANDY	30-Sep-24	56500.00	56880.00	56690.00	56460.00	56270.00	56040.00

Disclaimer: http://bit.ly/2ziDavw











#### **Spot Rates**

Commodity	Location	Price	% Chg
Cotton Seed Oilcake	आकोला	2,942.30	0.64
Cotton Seed Oilcake	कादी	2,989.30	-1.19

#### **Open Interest Snapshot**

Commodity	Expiry	% Change	% Oi Change	Oi Status
COCUDAKL	20-Sep-24	0.00	-0.43	Long Liquidation
COCUDAKL	20-Dec-24	0.00	-100.00	Long Liquidation

## **Technical Chart**



# BUY COCUDAKL SEP @ 2960 SL 2910 TGT 3020-3060. NCDEX

## **Trading Levels**

Commodity	Expiry	Close	R2	R1	PP	\$1	\$2
COCUDAKL	20-Sep-24	2,992.00	3018.00	2990.00	2990.00	2977.00	2962.00
COCUDAKL	20-Dec-24	2,840.00	947.00	947.00	947.00	1894.00	947.00

Disclaimer: http://bit.ly/2ziDavw











#### **Spot Rates**

Commodity	Location	Price	% Chg
Kapas	राजकोट	1,497.90	-0.45
Kapas	कादी	1,497.90	0.64

#### **Open Interest Snapshot**

Commodity	Expiry	% Change	% Oi Change	Oi Status
KAPAS	30-Apr-25	0.35	-0.63	Long Liquidation

#### **Technical Chart**



## BUY KAPAS APR @ 1565 SL 1550 TGT 1585-1600. NCDEX

## **Trading Levels**

Commodity	Expiry	Close	R2	R1	PP	<b>S</b> 1	<b>S</b> 2
KAPAS	30-Apr-25	1,573.50	1580.00	1577.00	1573.00	1570.00	1566.00

Disclaimer: http://bit.ly/2ziDavw

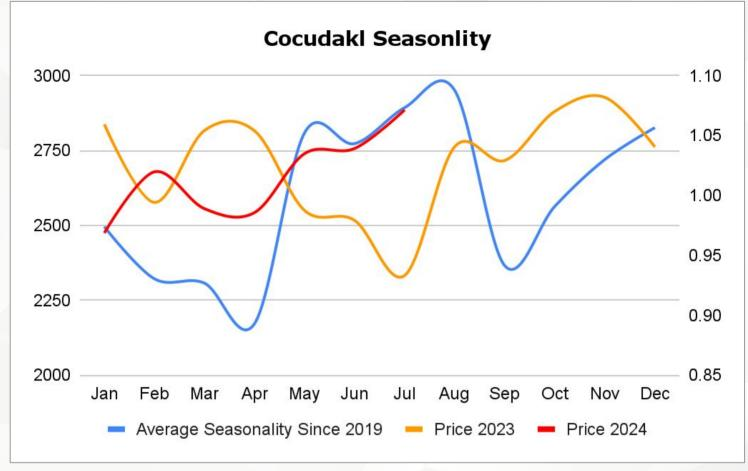


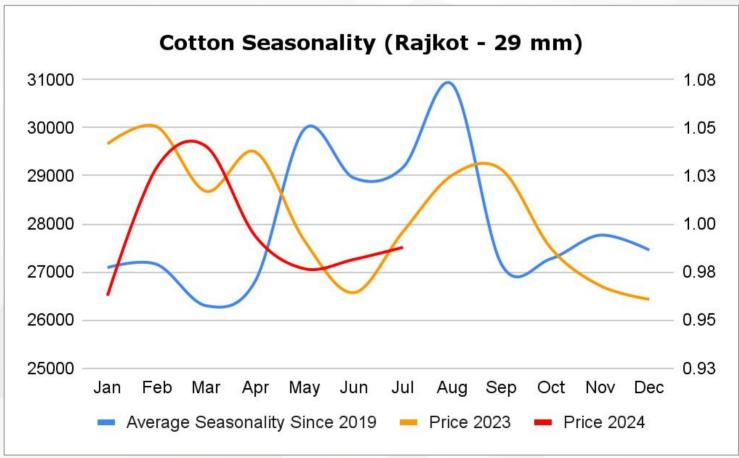














Disclaimer: http://bit.ly/2ziDavw











This Report is prepared and distributed by Kedia Stocks & Commodities Research Pvt Ltd. Our SEBI REGISTRATION NUMBER - INH000006156. for information purposes only. The recommendations, if any, made herein are expressions of views and/or opinions and should not be deemed or construed to be neither advice for the purpose of purchase or sale through KSCRPL nor any solicitation or offering of any investment /trading opportunity. These information/opinions/ views are not meant to serve as a professional investment guide for the readers. No action is solicited based upon the information provided herein. Recipients of this Report should rely on information/data arising out of their own investigations. Readers are advised to seek independent professional advice and arrive at an informed trading/investment decision before executing any trades or making any investments. This Report has been prepared on the basis of publicly available information, internally developed data and other sources believed by KSCRPL to be reliable. KSCRPL or its directors, employees, affiliates or representatives do not assume any responsibility for or warrant the accuracy, completeness, adequacy and reliability of such information/opinions/ views. While due care has been taken to ensure that the disclosures and opinions given are fair and reasonable, none of the directors, employees, affiliates or representatives of KSCRPL shall be liable for any direct, indirect, special, incidental, consequential, punitive or exemplary damages, including lost profits arising in any way whatsoever from the information/opinions/views contained in this Report. The possession, circulation and/or distribution of this Report may be restricted or regulated in certain jurisdictions by appropriate laws. No action has been or will be taken by KSCRPL in any jurisdiction (other than India), where any action for such purpose (s) is required. Accordingly, this Report shall not be possessed, circulated and/ or distributed in any such country or jurisdiction unless such action is in compliance with all applicable laws and regulations of such country or jurisdiction. KSCRPL requires such a recipient to inform himself about and to observe any restrictions at his own expense, without any liability to KSCRPL. Any dispute arising out of this Report shall be subject to the exclusive jurisdiction of the Courts in India.



# **KEDIA STOCKS & COMMODITIES RESEARCH PVT LTD**

Mumbai, India

SEBI REGISTRATION NUMBER - INHO00006156

For more details, please contact: +91 93234 06035 / 96195 51022

Email: info@kediaadvisory.com

Regd.Off.: 1, 2, 3 & 4, 1st Floor, Tulip Bldg, Flower Valley Complex, Khadakpada Circle, Kalyan-(W), Mumbai-421301